





## Index

**03**About Suli

04

About UC

05

Brand values

**06**Location



**07**Networking

10 Unite types

O8

Facilities

1

Partnership

**09**Community

12 Contacts





#### About Suli

An exquisitely liveable gated community in the making, to create a prominent greenery neighborhood in the middle of the New Administrative Capital (NAC), with the first golf field and school. The compound is designed to execute all the insightful needs into easy-to-use facilities. Developing Instrumental-level vibes for newlyweds and families where pleasures are infinite.

The residential compound is located in the heart of the R8 with various range of unique apartments and duplexes encircled by signature greenery and sensational artificial lakes.











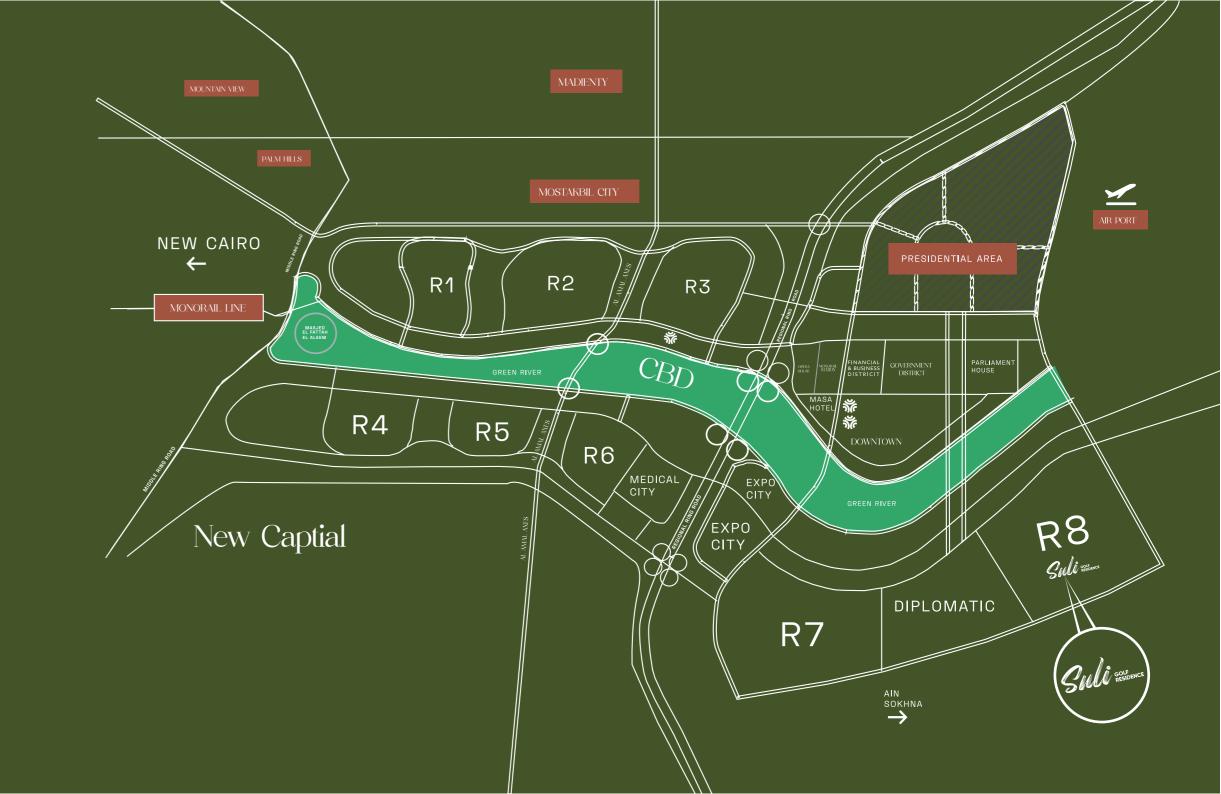
#### R8 New Captial

Suli is placed in a strategic location in the R8. Near universities, hotels, social clubs, and service areas.

Anything you need can be easily found steps away from home.

#### New Captial

Easy to reach from Ain Sokhna road, and easy to wander around the city with the New capital Monorail.






## Sports


An open community, that prospers during sports rounds in different areas. Where balls bounce back and forth on the tennis court, and the bike tracks parallelly have a genuine bicycle race, whereas the jogging trail has a matching vibe. Where the ball elevates at the basketball court and a smaller one finds its way to the right flag at the first golf school in the New Capital.

Meanwhile, the closed field of paddle tennis has a striking yet fair competition, besides the Crossfit zone. The water surface is satisfying for a quick swim at the swimming pool. Where the skaters can roam around the compound on the patinaje track. Meanwhile, the soccer team can be ready for a match round at the football field and the black ball initiates a fire contest on the squash court. A beautifully illustrated culture, that sustains sports and physical wellness.




























Clubhouse

Where you can live memorable days, surrounded by music, while enjoying lip-smacking food and beverages.

Artificial Lakes Designed for family picnics, overlooking an outstanding water view near home.

## Malls & retail shops

Anything you need can be easily found steps away from home. Where shopping is a lifestyle.







#### Facilities







Smart System







Solar Energy







CCTV System









Transportation



Private parkings































Suli is defined as the eye-sparkling feeling when finding something special, selective, and niche, it is, by all means, the optimum of everything.

The amenities and surroundings of Suli are the chief reason behind its name, being characterized as, «Creme de la creme». The community is designed to be calm and soothing to one soul, and where families can feel a sense of belonging..










# Interiors Modernity with a touch of authenticity assembles a notable mark on Suli's interiors. Methodical colors bring soothing vibes to one's eyes and soul.









Suli Golf Residence Master Plan



#### Floor Plans



## Unit 128 M<sup>2</sup>

NO	Location	Dimension
1	Reception	5.57 x 4.51
2	Corridor	1.84 x 1.10
3	B.Room	4.41 x 3.91
4	M.B.Room	4.32 x 4.11
5	Terrace	2.16 x 1.39
6	Dressing	2.41 x 2.39
7	Bath	2.71 x 2.45
8	Bath	3.19 x 1.92
9	Kitchen	3.19 x 2.52
10	WC	3.19 x 1.31





#### Unit 155 M<sup>2</sup>

NO	Location	Dimension
1	Reception	7.08 x 4.31
2	Terrace	3.24 x 1.35
3	Corridor	5.55 x 1.10
4	B.Room1	4.17 x 3.72
5	B.Room2	4.17 x 3.91
6	M.B.Room	4.11 x 3.74
7	Terrace	2.16 x 1.26
8	Dressing	2.41 x 1.99
9	Bath	2.71 x 1.99
10	Bath	2.77 x 1.82
11	Kitchen	2.77 x 2.52
12	WC	2.77 x 1.41



#### Unit 175 M<sup>2</sup> Ground



NO	Location	Dimension	
1	Reception	8.36 x 6.35	
2	Terrace	2.64 x 1.35	
3	Corridor	4.96 x 1.10	
4	B.Room1	3.97 x 3.72	
5	B.Room2	3.91 x 3.91	
6	M.B.Room	3.91 x 3.89	
7	Terrace	1.36 x 1.11	
8	Dressing	2.09 x 1.99	
9	Bath	2.09 x 2.11	
10	Bath	2.92 x 1.92	
11	Nanny	2.92 x 2.62	
12	N.Bath	1.82 x 1.02	
13	Kitchen	2.92 x 2.82	
14	wc	2.92 x 1.46	



## Unit 186 M<sup>2</sup>

NO	Location	Dimension
1	Reception	6.66 x 4.19
2	Living	6.54 x 3.40
3	Terrace	3.74 x 1.34
4	Corridor	5.55 x 1.10
5	B.Room1	4.12 x 3.78
6	B.Room2	3.91 x 3.97
7	M.B.Room	4.11 x 4.07
8	Terrace	1.76 x 1.59
9	Dressing	2.41 x 2.19
10	Bath	2.71 x 2.19
11	Bath	2.97 x 1.86
12	Kitchen	2.97 x 2.52
13	WC	2.97 x 1.31

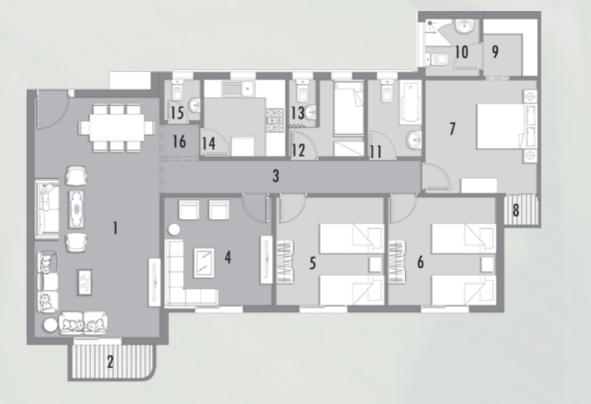




#### Unit 195 M<sup>2</sup>

NO	Location	Dimension
1	Reception	8.35 x 4.38
2	Terrace	2.94 x 1.35
3	Corridor	8.67 x 1.10
4	Living	3.97 x 3.72
5	B.Room1	3.97 x 3.72
6	B.Room2	3.91 x 3.91
7	M.B.Room	3.91 x 3.87
8	Terrace	1.37 x 1.11
9	Dressing	2.08 x 1.99
10	Bath	2.11 x 2.10
11	Bath	2.92 x 1.93
12	Nanny	2.92 x 2.62
13	N.Bath	1.82 x 1.02
14	Kitchen	2.92 x 2.83
15	wc	1.72 x 1.46
16	Looby	1.32 x 1.20





#### Unit 215 M<sup>2</sup>

NO	Location	<u>Dimension</u>	
1	Reception	8.42 x 6.38	
2	Terrace	4.16 x 1.35	
3	Corridor	8.55 x 1.10	
4	Living	3.83 x 3.72	
5	B.Room1	4.02 x 3.72	
6	B.Room2	4.01 x 3.96	
7	M.B.Room	4.44 x 4.14	
8	Terrace	1.36 x 1.01	
9	Dressing	2.19 x 1.99	
10	Bath	2.19 x 2.11	
11	Bath	3.27 x 1.99	
12	Nanny	3.27 x 2.61	
13	N.Bath	1.97 x 1.02	
14	Kitchen	3.27 x 2.82	
15	wc	3.27 x 1.41	





#### Unit 299 M<sup>2</sup>

Down 152 M <sup>2</sup>		Up 1	Up 147 M <sup>2</sup>		
NO —	Location	Dimension	NO	Location	Dimension
1	Reception	7.91 x 6.35	1	Reception	6.48 x 4.19
2	Terrace	5.56 x 1.35	2	Corridor	4.96 x 1.05
3	Corridor	1.64 x 1.05	3	B.Room1	3.85 x 3.72
4	B.Room1	3.91 x 3.91	4	Terrace	2.84 x 1.35
5	Kitchen	4.31 x 3.67	5	B.Room 2	3.91 x 3.91
6	Terrace	2.16 x 1.16	6	M.B.Room	4.71 x 3.87
7	Nanny	3.41 x 2.27	7	Terrace	2.16 x 1.16
8	N Bath	2.33 x 1.71	8	Dressing	2.41 x 2.07
9	Bath	2.50 x 2.20	9	Bath	2.71 x 2.07
			10	Bath	2.85 x 2.62





#### Unit 337 M<sup>2</sup>

#### **Down 171 M<sup>2</sup>** Up 166 M<sup>2</sup> Location Dimension NO Location Dimension Reception 7.64 x 4.13 Reception 5.64 x 4.19 6.26 x 1.25 5.06 x 1.10 Terrace Corridor Living 8.09 x 4.19 B.Room1 3.92 x 3.84 1.40 x 1.22 2.84 x 1.63 Looby Terrace M.B.Room1 4.31 x 4.19 B.Room2 4.11 x 3.91 Terrace 1.76 x 1.71 4.61 x 4.45 M.B.Room 2.41 x 2.25 1.76 x 1.43 Dressing 7 Terrace 2.71 x 2.25 2.41 x 2.27 Bath Dressing 2.71 x 2.27 WC 2.77 x 1.52 Bath Kitchen 3.17 x 2.22 4.05 x 4.03 10 10 Bath 3.17 x 3.03 11 Nanny

12

N.Bath

2.05 x 1.02





# PLEASURES RINFINITE